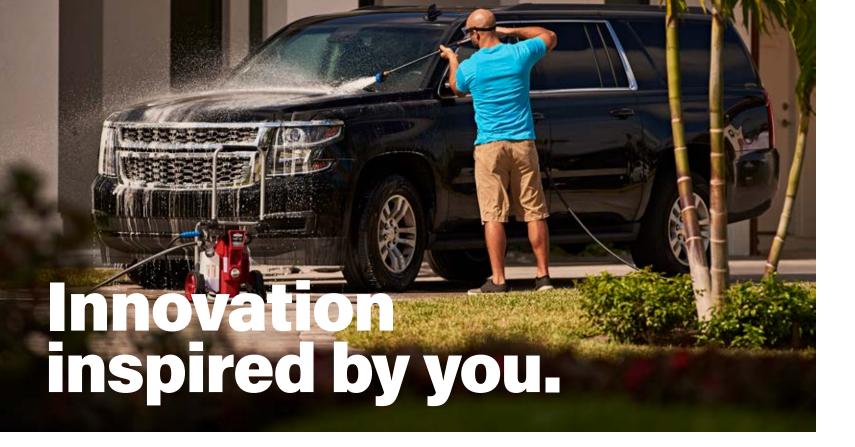


Cleaning power that inspires.



POWERflow+ Technology[™]

- · High Pressure
- High Flow
- Advanced Pump Technology
- 7-in-1 Nozzle



2X Stronger All-Steel Base

Protect your pump from impact and corrosion with a highly-durable base that's 2X* stronger than tubular style frames.



- * Compared to a tubular-style pressure washer frame in a displacement crush test.
 ** All power levels are stated gross torque at 2600 PRM per SAE J1940 as rated
 by Briggs & Stratton
- ¹ See Operator's manual or www.briggsandstratton.com for complete warranty details. Briggs & Stratton standard warranty terms and conditions apply. Just Check & Add does not extend the warranty period
- ²See www.briggsandstratton.com for complete details.

Engines Matter

Powerful, Versatile, Durable,

Briggs & Stratton® engines deliver consistent performance and precise power to handle everyday cleaning – making it easier, quicker and more effective.

OHV Technology

- More power
- Smoother operation
- Longer engine life
- · Improved fuel economy

EXi Series

- Just Check & Add[™] No oil changes needed for life¹
- ReadyStart® starting system with Our Starting Promise² for no prime, no choke, no worries – just pull for power

· Lightest in its class for easy maneuvering

7.25 ft-lbs Gross Torque** (163cc OHV)

8.75 ft-lbs Gross Torque** (190cc OHV)











Choosing the right pressure washer.

Choosing a product that is powerful and durable enough to fit your cleaning needs is key. There are two things to consider. The heavier the duty level, the longer the product will last. The higher the PSI, the more time you will save.



What PSI level do you need?

Pick your usage below to determine which PSI level is needed.

		Light duty	Medium duty	Heavy duty		
10 MRJUES MIGUES	=	Up to 70 ft ² (6.5 m ²)	Up to 120 ft ² (11.2 m ²)	Up to 150 ft ² (13.9 m ²)		
	PSI	1700-2200	2300-3000	3100-4000		
Patio Furniture	HAT	•	•	•		
Vehicles		•	•	•		
Walkway/Stairs	\$ #	•	•	•		
Docks/Piers		•	•	•		
Fences	HHH	•	•	•		
Garage Floors		•	•	•		
Decks/Patios		\Diamond	•	•		
Siding		\Diamond	•	•		
Driveway	2	\Diamond	•	•		
Second Story	#	\Diamond	\Diamond	•		
Paint Prep	•	\Diamond	\Diamond	•		
Oil Stains	~	\Diamond	\bigcirc	•		

Visit www.BriggsandStratton.com for our Pressure Washer Buying Guide!

^{*}Pressure washers are rated in accordance to the Pressure Washer Manufacturer Association (PWMA) standard PW 101-2010. (Testing and Rating Performance of Pressure Washers).

Performance Accessories

Surface cleaners



6337 (14" with detergent tank)

- For use with 1600-2200 PSI
- For electric pressure washers



6328 (14" surface cleaner)

- For use with 2200-3400 PSI
- For gas pressure washers



6338 (16" with detergent tank)

- For use with 2200-3400 PSI
- For gas pressure washers



6482 (18" heavy-duty)

- For use with 2800-4200 PSI
- For gas pressure washers

EASYFlex™ hoses



6363 (30' long x 1/4" diameter)

- Up to 3200 PSI
- Flexible design for easy setup, storage and use



6364 (30' long x 3/8" diameter)

- Up to 3200 PSI
- Flexible design for easy setup, storage and use



6483 (50' long x 3/8" diameter)

- Up to 4200 PSI
- Flexible design for easy setup, storage and use

Maintenance Accessories & Kits



O-ring replacement kit

6198

- · Replaces worn or damaged o-rings for pressure washer guns, hoses and wands
- · Includes garden hose filter



Pump oil

6033 (15 fl oz)

- Premium full synthetic oil for maximum pump life and performance
- Number one choice for leading pump manufacturers

Nozzles

6195 (Quick-connect turbo nozzle)

- Up to 3000 PSI
- 6196 (Quick-connect turbo nozzle)
- Up to 4000 PSI
- Propels a powerful pinpoint jet of water in a circular motion for intense cleaning.
- Cleans up to 40% faster than standard spray nozzles



6177 (Second story nozzle kit)

- Up to 4.0 GPM
- · Clean hard-to-reach areas without a ladder



6197 (5-in-1 spray nozzle)

- Up to 3200 PSI
- Five spray patterns in one convenient quick-connect nozzle

High-pressure hose quick-connect kit



6191

- Up to 4000 PSI
- Provides auick-connect fittings for easy pump to-hose or hose-to gun connections



Pump Saver™

6039 (15 oz) 6151 (10.7 oz)

Protects against freezing for safe, cold weather storage, provides longer pump life, maintains seals and pistonsand prevents harmful buildup of hard water mineral deposits in pump



Pressure washer protection pack

6366

- Pump Saver[™] 6365 (2 oz)
- Fuel stabilizer 100120 (0.5 oz)
- O-ring replacement kit 196002

Spray wands

6202 (Adjustable)

Simply twist for a full range of spray patterns from pinpoint to wide fan (0-40 degrees)



- Up to 3000 PSI
- For gas pressure washers



Premium soft grip spray gun

6201

- Up to 3800 PSI
- · Heavy-duty steel and brass components for durability



Water broom

Up to 3700 PSI

6213

· Features three spray jets and wheel design that allows you to clean a 14" path more comfortably and efficiently



Garden hose quick-connect kit

6190

 Provides quick-connect fittings for easy pumpto-hose and connections, includes heavy-duty brass fittings to resist wear and corrosion



Advanced fuel treatment

100119 (16 oz) 100118 (8 oz) 100117 (4 oz)

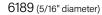
100120 (Single-use packet)

- · Alcohol free
- Triple antioxidants
- · Corrosion inhibitors Detergent ingredients
- Water inhibitor

Replacement

Accessories

Replacement hoses



- Up to 4000 PSI
- 25' long



6188 (1/4" diameter)

- Up to 3200 PSI
- 30' long



Quick-connect spray tips

6193

- Up to 4000 psi
- · Four high-pressure predefined spray patterns (0, 15, 25 and 40 degrees) for precise cleaning and one low-pressure spray tip replacement



- Up to 3200 psi
- Replaces old or damaged spray guns and includes a trigger safety lock



Quick-connect spray wands

6205 (20" Long)

- Up to 3200 psi 6204 (30" Long)
- Up to 4000 PSI
- · Quick-connect fitting for easy connection to spray tips and other accessories



Vehicle cleaner concentrate

6830 (32 oz)

Detergents

& Cleaners

Break down dirt, grime and grease from cars, trucks, boats, RVs and more



Concrete cleaner concentrate

6831 (32 oz) 6825 (1 gal)

 Remove gas, oil and grease stains



Spot free rinse aid concentrate

6834 (32 oz)

For spot free house and vehicle windows



cleaner concentrate

Wood surface

6065 (32 oz)

6827 (1 gal)

Restore wood decks, fences, siding and more



Remove mold and mildew stains, dirt and grime from siding, patios and more



Cleaning solution siphon hose & filter

6214

- · Siphon detergent out of separate container
- Filter prevents clogging during cleaning solution application



Heavy-duty degreaser concentrate

6825 (1 gal)

Remove gas, oil and grease stains from garage floors, driveways and more



Pressure Washer **Specifications**





























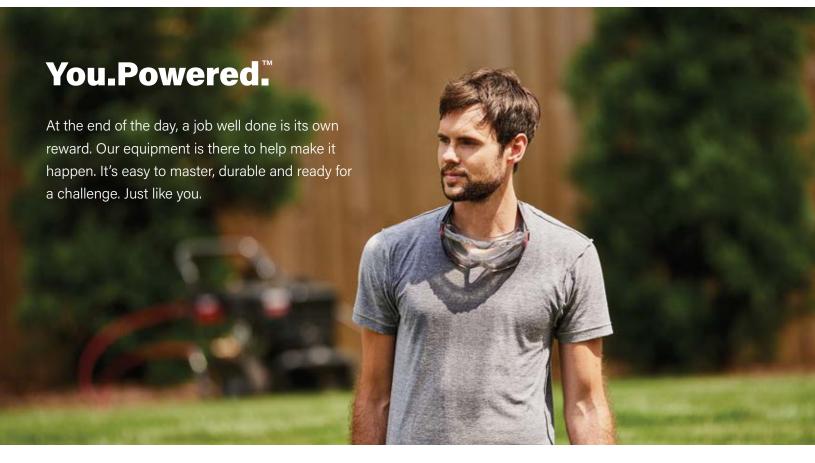




				POWERflow+	9 =		8		0	%			9			1
Series	Home Series Elec	tric		TECHNOLOGY	e e e e e e e e e e e e e e e e e e e	Home Series Gas									Elite Series™	
Model #	020654	020680	020681	020667	020700	020545	020683	020685	020686	020661	020569	020570	020655	020505	020541	020507
PSI*	1700 MAX at 1.0 GPM	1800 MAX at 1.1 GPM	2000 MAX at 1.2 GPM	2000 MAX at 1.1 GPM	2200 MAX at 1.0 GPM	2200 MAX at 1.9 GPM	2800 MAX at 1.8 GPM	3100 MAX at 2.1 GPM	3100 MAX at 2.1 GPM	3100 MAX at 2.1 GPM	3000 MAX at 2.3 GPM	3000 MAX at 2.3 GPM	3200 MAX at 2.4 GPM	3400 MAX at 2.5 GPM	3100 MAX at 2.4 GPM	4000 MAX at 4.0 GPM
GPM*	1.3 MAX at 1000 PSI	1.2 MAX at 900 PSI	1.2 MAX at 2000 PSI	3.5 MAX at 80 PSI	1.2 MAX at 900 PSI	1.9 MAX at 2200 PSI	2.1 MAX at 2000 PSI	2.5 MAX at 2400 PSI	2.5 MAX at 2400 PSI	2.5 MAX at 2400 PSI	5.0 MAX at 400 PSI	5.0 MAX at 400 PSI	2.7 MAX at 2600 PSI	2.8 MAX at 2900 PSI	2.8 MAX at 2600 PSI	4.0 GPM MAX at 4000 PSI
Engine																
Engine	Universal Motor	Universal Motor	Induction Motor	Induction Motor	Induction Motor	Briggs & Stratton®	Briggs & Stratton®	Briggs & Stratton®	Briggs & Stratton®	Briggs & Stratton®	Briggs & Stratton®	Briggs & Stratton®	Briggs & Stratton®	Briggs & Stratton®	Briggs & Stratton®	Briggs & Stratton®
Series						550e Series™ OHV	725 EXi Series™	875 EXi Series™	875 EXi Series™	875is Series with InStart®	875 Professional Series™ OHV	875 Professional Series™ OHV	CR950 Series™ OHV	1150 Series™ OHV	900 Series™ OHV	2100 Series™ OHV
Gross Torque‡						5.50 ft-lb	7.25 ft-lbs	8.75 ft-lbs	8.75 ft-lbs	8.75 ft-lbs	8.75 ft-lbs	8.75 ft-lbs	9.5 ft-lbs	11.50 ft-lbs	9.00 ft-lbs	21.00 ft-lbs
CC						140	163	190	190	190	190	190	208	250	205	420
Features Electric Start												•			_	
Quiet Sense™									•							
Pump Type	Axial Cam	Axial Cam	Axial Cam	Axial Cam	Axial Cam	Axial Cam	Axial Cam	Axial Cam	Axial Cam	Axial Cam	Axial Cam	Triplex				
Fold Down Handle Design			•	•			•	•	•	•	•	•			•	
Onboard Detergent Storage Tank		•	•	•				•	•	•	•	•			•	
Detergent Injection System	•		•	•		•	•	•	•	•			•		•	•
Easy Start™ Pump Technology						•	•	•	•	•		•	•		•	•
Instant Start/Stop System	•	•	•	•	•											
Spray Tips/Nozzles	3 Quick-Connect	3 Quick-Connect	4 Quick-Connect	7-in-1 Nozzle	4 Quick-Connect	3 Quick-Connect	4 Quick-Connect	4 Quick-Connect	4 Quick-Connect	5-in-1 Nozzle	7-in-1 Nozzle	7-in-1 Nozzle	4 Quick-Connect	4 Quick-Connect	4 Quick-Connect	5 Quick-Connect
0°				•		•		•	•		•	•	•	•	•	•
15°		•			•		•	•	•	•	•	•	•	•	•	
25°			•	•						_					_	
40° Soap	_			•	•	•		•	•	•	•	•	•	•	•	-
Turbo Nozzle Wand	-	•	•		<u>-</u>			. =							_ _	
Metal Wand		•	•	•	•	•	•		•	•	•	•	•	•	•	•
Hose Length	26'	20'	25'	25'	25'	25'	25'	30'	30'	30'	30'	30'	30'	30'	40'	50'
GFCI Protected Cord	•	•	•		•											
Spray Gun	•				•	•	•			•	•	•	•			
All-Steel Base							•	•	•	•						
Wheels	6" Solid	7" Solid	7" Solid	7" Solid	9" Solid	10" Solid	10" Solid	10" Solid	10" Solid	10" Solid	11" Solid	11" Solid	10" Solid	10" Solid	10" TurfPro	12" TurfPro
High Temperture Thermal Relief						•	•	•	•	•	•	•	•	•	•	•
Engine Oil Included						15 oz.	15 oz.	18 oz.	18 oz.	18 oz.	18 oz.	18 oz.	20 oz.	20 oz.	20 oz.	37 oz.
Dimensions (L x W x H)	23.4" x 10.4" x 13.4"	15.5" x 18.75" x 34.5"	13" x 37.5" x 17"	13" x 37.5" x 17"	27" x 22.75" x 24"	24.5" x 22.25" x 23"	24" x 17" x 23"	24" x 17" x 23"	24" x 17" x 23"	24" x 17" x 23"	25" x 21.75" x 25"	25" x 21.75" x 25"	25" x 21.5" x 24.3"	25" x 21.5" x 24.3"	29.1" x 21.6" x 23"	28.8" x 24" x 26"
Weight	16.5 lbs	35 lbs	45.5 lbs	47.5 lbs	80 lbs	56 lbs	59 lbs	59 lbs	59 lbs	66 lbs	70 lbs	75 lbs	73 lbs	73 lbs	116 lbs	148 lbs
Warranty ¹	12-Month Consumer	12-Month Consumer	12-Month Consumer	12-Month Consumer	12-Month Consumer	24-Month Consumer 3-Month Commercial	24-Month Consumer 3-Month Commercial 60-Month Frame				24-Month Consumer 3-Month Commercial		24-Month Consumer 3-Month Commercial			

Final product may vary from images shown.
Briggs & Stratton reserves the right to change specifications, features or pricing without notice.
'Rated in accordance with PWMA PW 101-2010.

 $^{^1\!}$ See operator's manual or www.briggsandstratton.com for complete warranty details.



Get the support you need.

The Briggs & Stratton customer support portal is designed to help you answer questions you have about your Briggs & Stratton branded product. Our Answer Center representatives are available Monday-Friday, 8AM-5PM CT.

Contact Us By Phone

Connect with someone about your specific product through our call center:

• Pressure Washers: (800) 743-4115

Online Resources

- How-to articles
- Videos
- Frequently Asked Questions
- Maintenance Tips



Delete mp # for short run?

BRIGGS & STRATTON CORPORATION 12301 West Wirth Street Wauwatosa, WI 53222 USA (414) 259-5333

